

### Market Movement from 01st Jun 2020 to 06th Jun 2020

- Market recovered after fear of expected small cotton crop in Texas due to weather concern and positive weekly US job data.
- NY July Future gained 420 points and NY December future gained 350 points during the week so, NY July-December spread invert to 81 points.
- Despite negative U.S. Export Sales of the week and lower shipment numbers market was able to stay above 60 cent mark. As shipment is not as required so, USDA may reduce its US Export target in next WADSE.
- Traders are waiting for June WASDE on 11th June next Thursday.
- Indian physical market is still under performing as basis are negative. Due to cheaper Indian cotton exporters are very active and daily buyers in the market. Gujcot Spot Rate gained Rs 1,000 per candy and MCX June Future gained Rs. 720 a bale W/W.
- Arrivals were slowed down due to cyclone in Maharashtra.
- CCI is daily purchasing about 50% of the arrivals. All India daily arrivals remained between 50,000 to 70,000 bales.
- Gujarat arrivals were between 22,000 to 25,000 bales a day.
- Rupee firm to stable between 75.36 to 75.58.



# GUJCOT TRADE ASSOCIATION WEEKLY REPORT 06-JUN-2020

## Global

### US Weekly Export Sales

- Net UPLAND sales reductions of 10,100 RB for 2019-2020 were down noticeably from the previous week and from the prior 4-week average. Increases for Taiwan (3,300 RB, including 900 RB switched from Bangladesh and decreases of 100 RB), Bangladesh (3,200 RB), Indonesia (1,500 RB, including 2,100 RB switched from Malaysia and decreases of 100 RB), South Korea (1,300 RB, including decreases of 200 RB), and Thailand (400 RB, including decreases of 400 RB), were offset by reductions primarily for Turkey (12,200 RB), Vietnam (4,400 RB), and Malaysia (2,100 RB).
- For 2020-2021, net UPLAND sales of 12,400 RB for Vietnam (8,800 RB), China (5,500 RB), Turkey (4,400 RB), Pakistan (1,100 RB), and Egypt (900 RB), were offset by reductions for Honduras (6,100 RB) and Peru (2,200 RB).

US Export Sales	28-May-2020			
Marketing Year 2019-20				
Upland Gross Sales	24,000			
Cancellation	34,100			
Net Upland Sales	-10,100			
PIMA Gross Sales	500			
Cancellation	100			
Net PIMA Sales	400			
Total Gross Sales	24,500			
Total Cancellation	34,200			
Total Net Sales	-9,700			
Shipme	ents			
UPLAND	2,37,900			
PIMA	2,100			
Total Shipment	2,40,000			
Marketing Ye	ar 2020-21			
Net Upland Sales	12,400			
Net PIMA Sales	0			
Total Net Sales	12,400			

- UPLAND Exports of 2,37,900 RB were down
  11 percent from the previous week and 16 percent from the prior 4-week average. Exports were primarily to Vietnam (84,900 RB), China (45,100 RB), Pakistan (43,900 RB), Turkey (24,000 RB), and South Korea (10,200 RB).
- Net sales of PIMA totaling 500 RB were down 95 percent from the previous week and 85 percent from the from the prior 4-week average. Increases for Djibouti (2,200 RB, switched from China), Turkey (400 RB), and Peru (200 RB), were offset by reductions for China (2,200 RB) and India (100 RB).
- PIMA Exports of 2,100 RB were up 57 percent from the previous week, but down 50 percent from the prior 4-week average. The destinations were primarily to Indonesia (900 RB), Pakistan (700 RB), and India (400 RB).



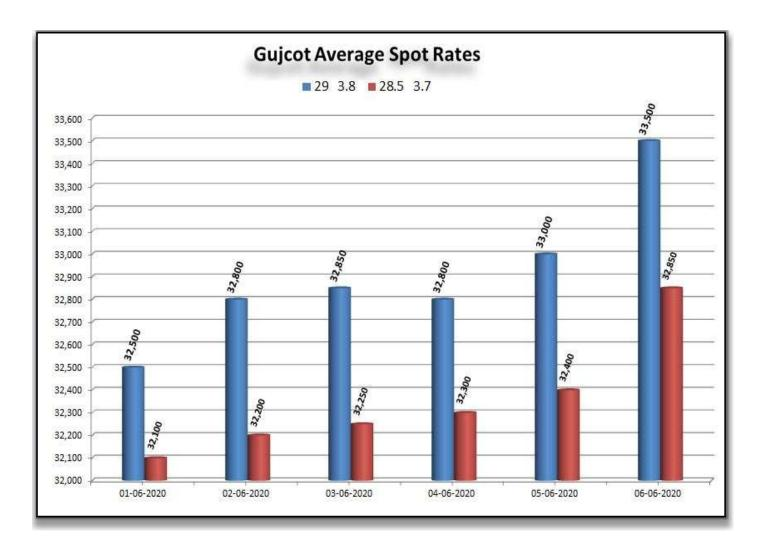
WEEKLY REPORT 06-JUN-2020

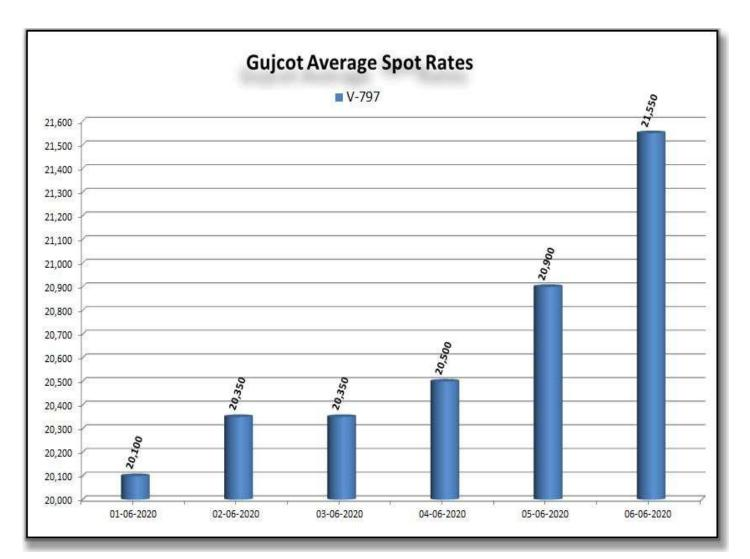
Gujarat Spot Rate Weekly Changes								
	Staple				Change	Change (in Per.)		
Variety	Length	Mic.	30-05-2020 06-06-2020		. 30-05-2020 06-06-2020	w/w	w/w	
Shankar 6	29 mm	3.8	32,300	33,500	1,200	3.58%		
Shankar 6	28.5 mm	3.7	31,800	32,850	1,050	3.20%		
V-797	13 % Tras	h	19,900	21,550	1,650	7.66%		
MCX Spot Rate			15,610	15,870	260	1.64%		
USD-INR Exchar	ige		75.62	75.58	-0.04	-0.05%		

	Average Rate of Last week							
Mariat		Mic.	Price	Range				
Variety	Staple Length		Low	High	Average Of 6 Days			
Shankar 6	29	3.8	32,500	33,500	32,908			
Shankar 6	28.5	3.7	32,100	32,850	32,350			
Shankar 6	28	3.6	No Quote	No Quote	No Quote			
Shankar 6	27	3.2	No Quote	No Quote	No Quote			
Shankar 6	26	3.0	No Quote	No Quote	No Quote			
V-797	13% Trash		20,100	21,550	20,625			
м	CX Spot Rate		15,640	15,870	15,790			
USD	Exchange Rate		75.36	75.58	75.52			

Rate of Last Week							
Date	29 3.8	28.5 3.7	V-797	MCX Spot Rate	USD-INR Exchange		
01-06-2020	32,500	32,100	20,100	15,640	75.54		
02-06-2020	32,800	32,200	20,350	15,830	75.36		
03-06-2020	32,850	32,250	20,350	15,760	75.46		
04-06-2020	32,800	32,300	20,500	15,770	75.57		
05-06-2020	33,000	32,400	20,900	15,870	75.58		
06-06-2020	33,500	32,850	21,550	15,870	75.58		





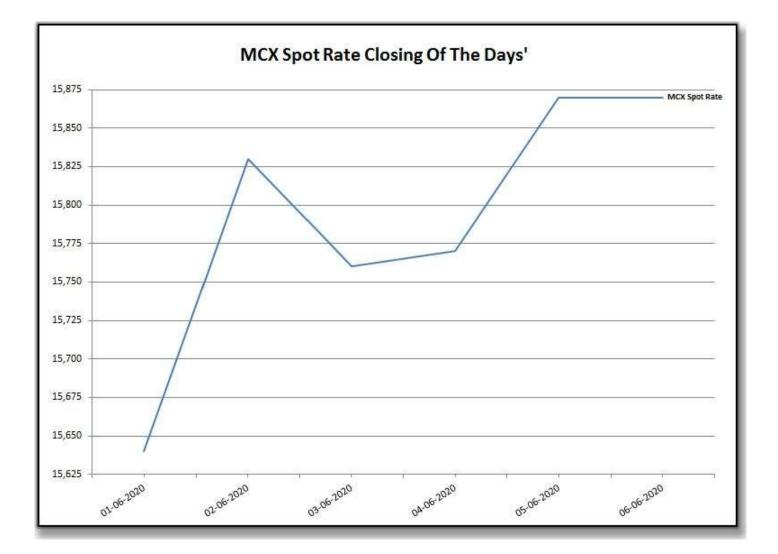


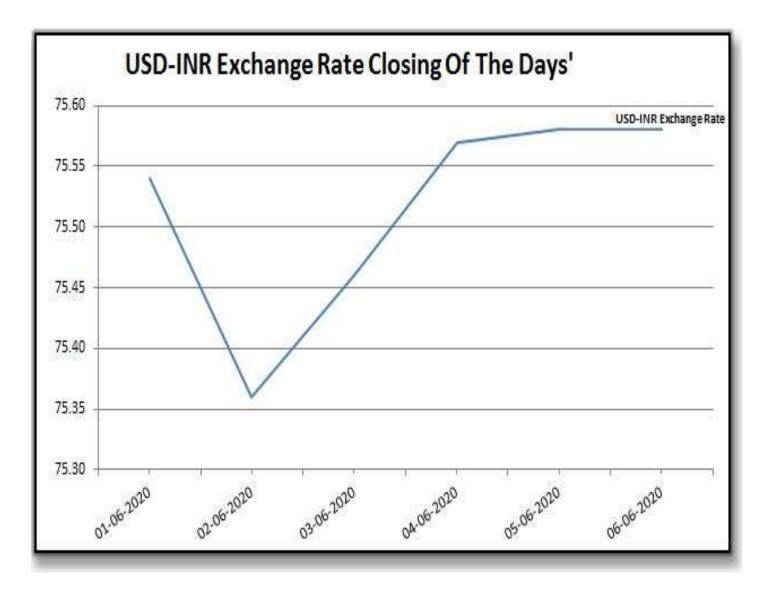


# **GUJCOT TRADE ASSOCIATION**

WEEKLY REPORT (

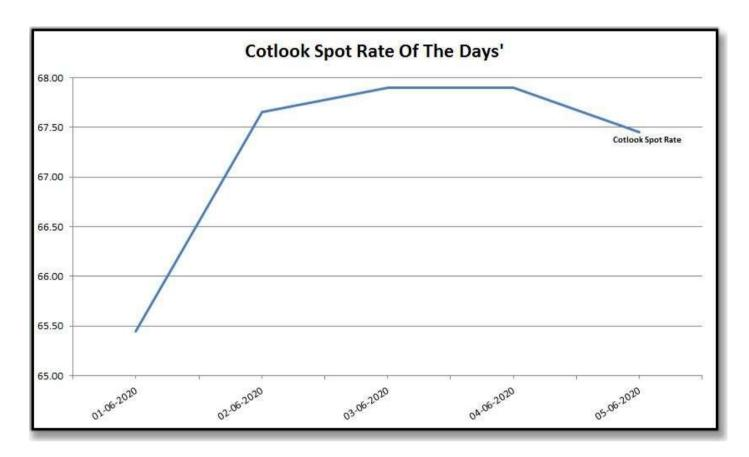
06-JUN-2020

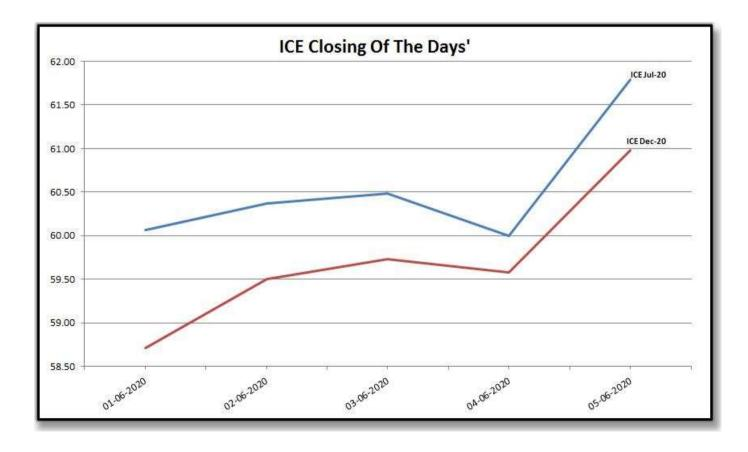




Gujaral

Foreign Indices						
Dete	Cotlook	ICI	E			
Date	Spot Rate	Jul-20	Dec-20			
01-06-2020	65.45	60.06	58.71			
02-06-2020	67.65	60.37	59.50			
03-06-2020	67.90	60.48	59.73			
04-06-2020	67.90	60.00	59.58			
05-06-2020	67.45	61.79	60.98			

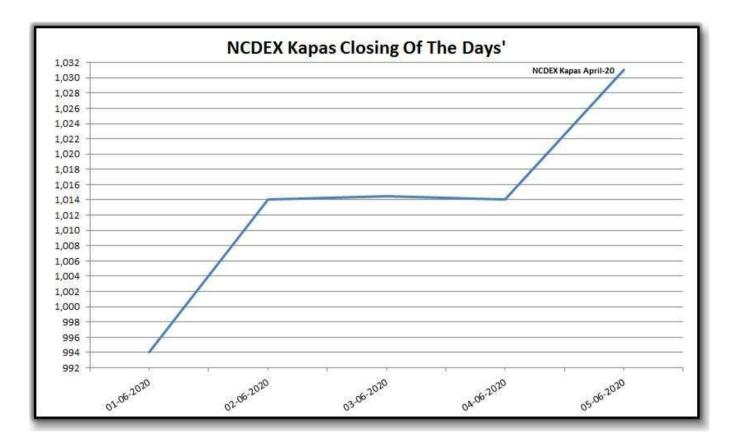


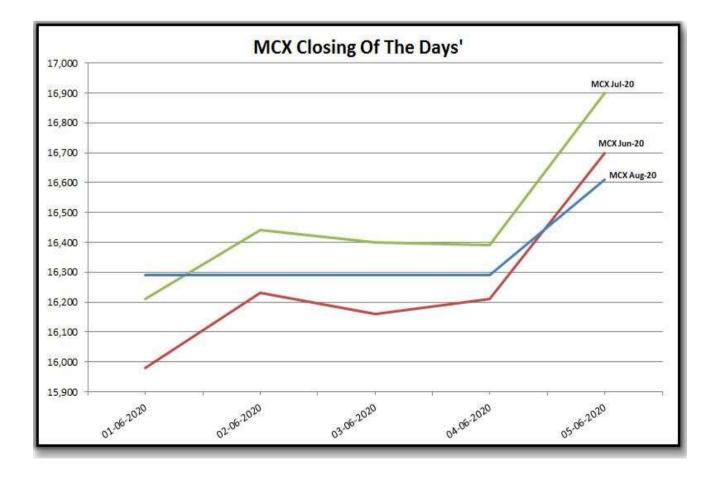


#### www.gujcot.com

Sujaral

Indian Indices						
	NCDEX Kapas	МСХ				
Date	30-Apr-2021	Jun-20	Jul-20	Aug-20		
01-06-2020	994.00	15,980	16,210	16,290		
02-06-2020	1014.00	16,230	16,440	16,290		
03-06-2020	1014.50	16,160	16,400	16,290		
04-06-2020	1014.00	16,210	16,390	16,290		
05-06-2020	1031.00	16,700	16,900	16,610		

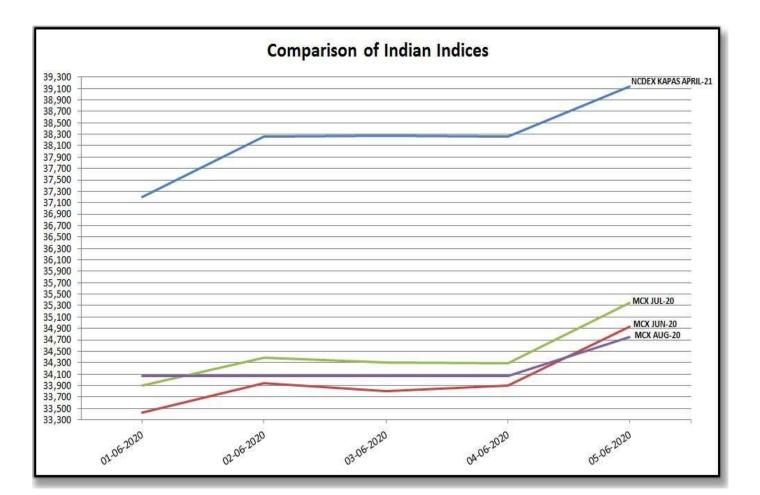




#### www.gujcot.com



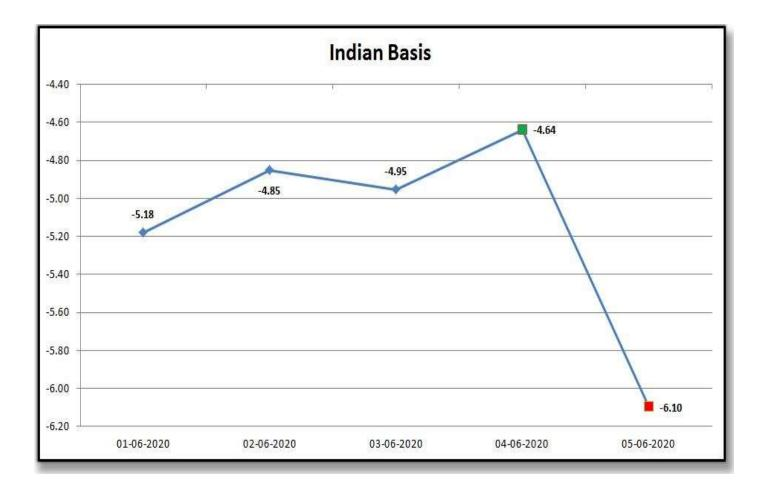
Data	NCDEX Kapas			
Date	April	Jun-20	Jul-20	Aug-20
01-06-2020	37,207	33,425	33,906	34,074
02-06-2020	38,253	33,948	34,388	34,074
03-06-2020	38,279	33,802	34,304	34,074
04-06-2020	38,253	33,906	34,283	34,074
05-06-2020	39,142	34,931	35,350	34,743





# GUJCOT TRADE ASSOCIATION WEEKLY REPORT 06-JUN-2020

Indian Basis						
DATE	29 MM	USD-INR	CENTS/LB	ICE JUL	BASIS	
01-06-2020	32,500	75.54	54.88	60.06	-5.18	
02-06-2020	32,800	75.36	55.52	60.37	-4.85	
03-06-2020	32,850	75.46	55.53	60.48	-4.95	
04-06-2020	32,800	75.57	55.36	60.00	-4.64	
05-06-2020	33,000	75.58	55.69	61.79	-6.10	





### IN THE WEEK AHEAD

- Friday at 2:30 p.m. Central Commitments of Traders
- Monday at 3:00 p.m. Central Crop Progress Report
- Thursday at 7:30 a.m. Central Export Sales Report
- Thursday at 11:00 a.m. Central WASDE Report
- Thursday at 2:30 p.m. Central Cotton-On-Call

### One stop solution for all cotton related reports and information.

### Visit <u>https://www.gujcot.com</u>. It's updated every day in real time.

#### You can view

- Gujarat Daily Spot Rate at 5:30 pm and Historical Data
- Gujarat Latest Pressing Report and Historical Data
- Daily Weather Report
- Cotton Advisory Board Balance sheet and Area, Production, Yield reports from cotton season 1991-1992 to 2017-2018 estimate available from Menu->Reports
- All Historical Gujcot Weekly Reports Menu->Reports
- All India Cotton Sowing data
- Gujarat Cotton Sowing District wise Report
- US Export Sales Report
- US Crop Progress Report
- China Cotton Auction Update
- International Cotton Indices and Spot Rates.
- USDA WASDE Report
- ICE Cotton On Call Report
- And All other National & International reports and upcoming events

### **Report Sponsors:**

Click on Sponsor's Logo to visit Sponsor's Website



RSB Cottex Limited



### Report prepared by

Kalpesh Patel

Manager

**Gujcot Trade Association**